

## Eastern Middle School

**Teacher Survey** 

Spring 2022

Teacher Composite Scores	School Climate (Q2-10)	School Safety (Q 11-15)
EMS	41%	68%

## Survey Metrics

Date Metrics		Deployment Metrics			
Start Date	1-Jun-22	Sent	0		
End Date	8-Jul-22	Delivered	0		
	·	Bounced	0		

**Response Metrics** 

Completed	665
Unique Access Rate	0.00%
Incomplete	0
Incomplete Incl. in Report	0

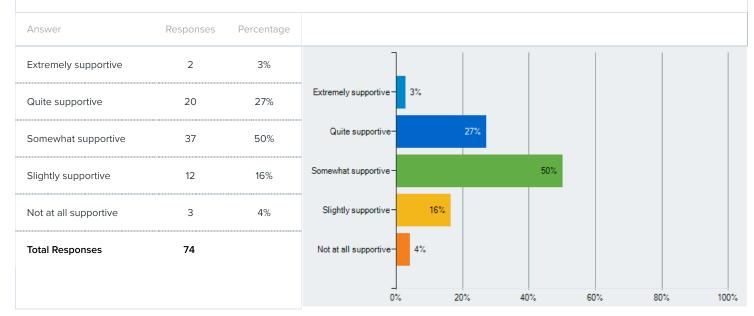
## Language All

Filtered Responses: (75)								
Name	EMS teacher							
Condition(s)	C1: Q1.Primary School Assignment (if you work at multiple buildings, pleas	is one of the following	Eastern Middle School					
Logic	Match All Condition(s)							

## Bar Graph Report

Q 2 On most days, how enthusiastic are the students about being at school?									
Answer	Responses	Percentage							
Extremely enthusiastic	2	3%	٦						
Quite enthusiastic	22	30%	Extremely enthusiastic-	3%					
Somewhat enthusiastic	35	47%	Quite enthusiastic-		30%				
Slightly enthusiastic	13	18%	Somewhat enthusiastic-			47%			
Not at all enthusiastic	2	3%	Slightly enthusiastic-	18%					
Total Responses	74		Not at all enthusiastic-	3%					
			0%	;	20%	40%	60%	80%	100%

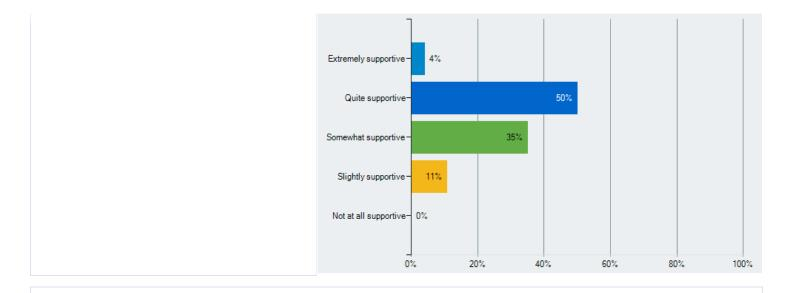
© Q 3 When new initiatives to improve teaching are presented at your school, how supportive are your colleagues?

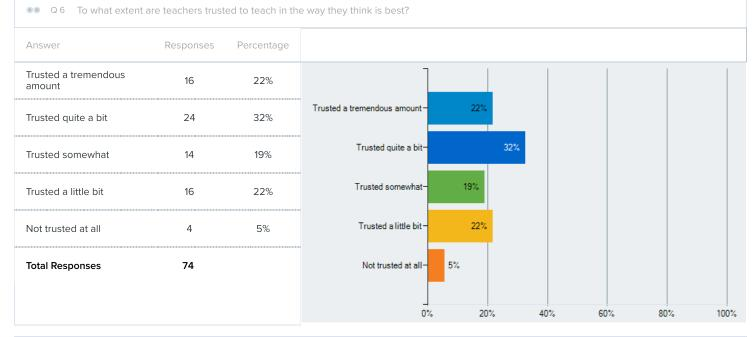


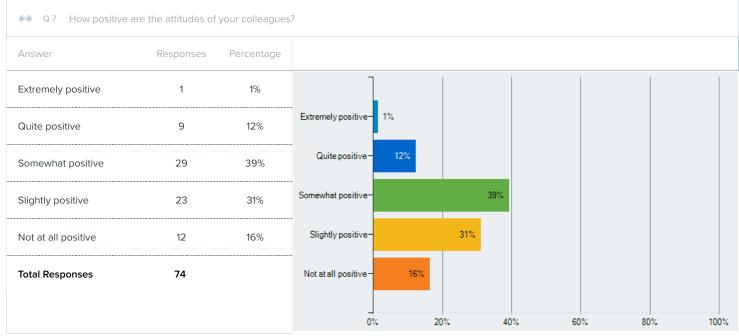
Q 4 How optimistic are you that your school will improve in the future?								
Answer	Responses	Percentage						
Extremely optimistic	5	7%	]					
Quite optimistic	17	23%	Extremely optimistic-	7%				
Somewhat optimistic	23	31%	Quite optimistic –	23%				
Slightly optimistic	15	20%	Somewhat optimistic-		31%			
Not at all optimistic	14	19%	Slightly optimistic –	20%				
Total Responses	74		Not at all optimistic –	19%				
			0%	20%	40%	60%	80%	100%

●● Q 5 How supportiv	e are students in t	neir interactions
Answer	Responses	Percentage
Extremely supportive	3	4%
Quite supportive	37	50%
Somewhat supportive	26	35%
Slightly supportive	8	11%
Not at all supportive	0	0%

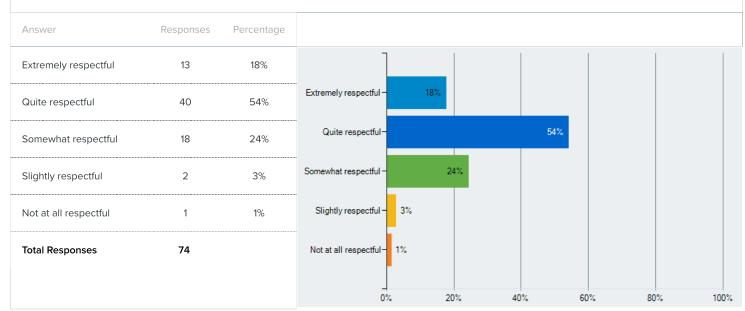
Total Responses 74

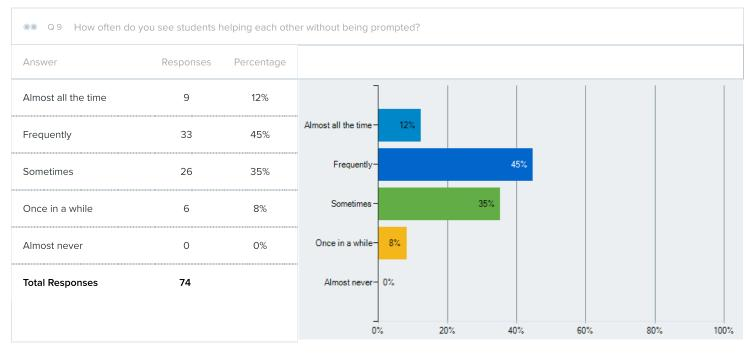






Q 8 How respectful are the relationships between teachers and students?





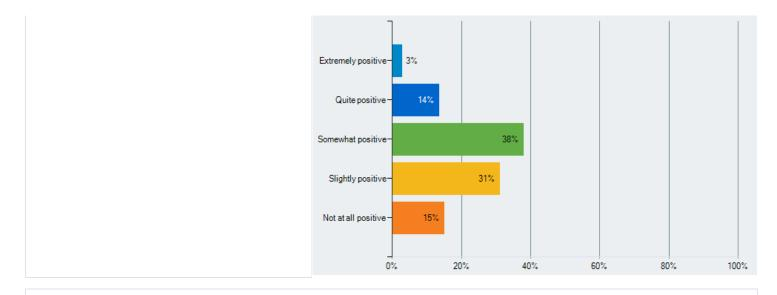
Q 10 Overall, how positive is the working environment a		
Answer	Responses	Percentage
Extremely positive	2	3%
Quite positive	10	14%
Somewhat positive	28	38%
Slightly positive	23	31%

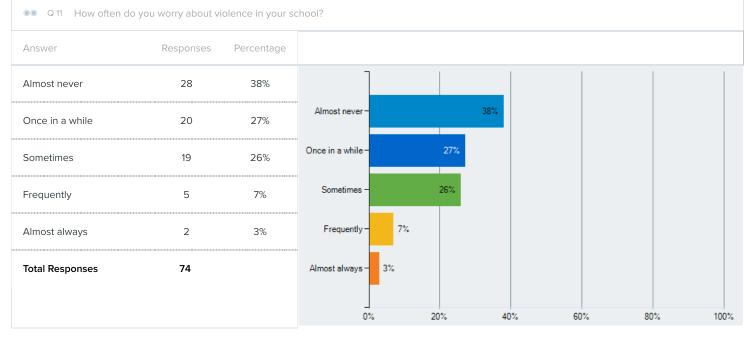
Total Responses	74

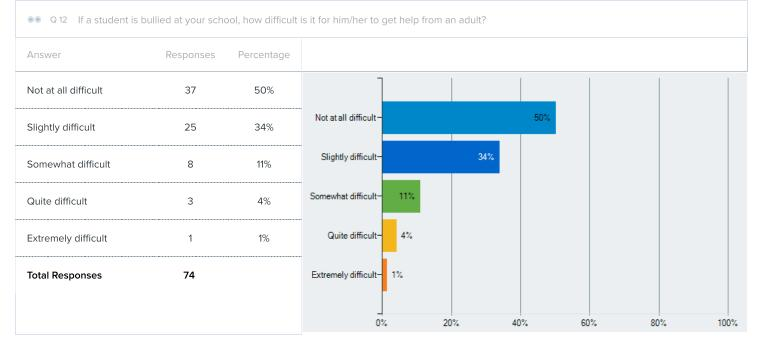
11

15%

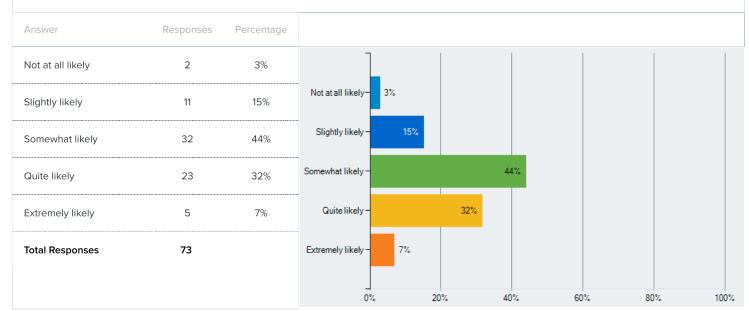
Not at all positive







• Q 13 How likely is it that children from your school will be bullied online?



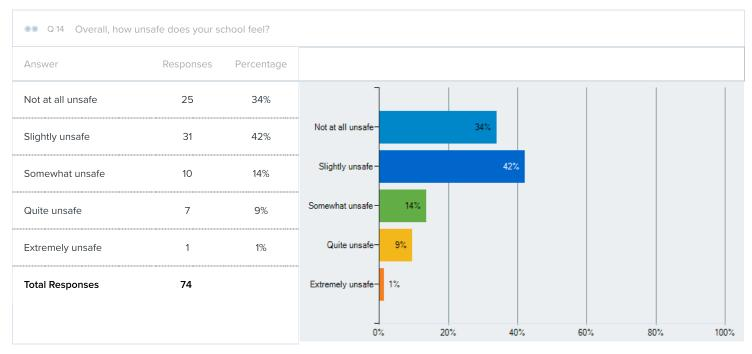
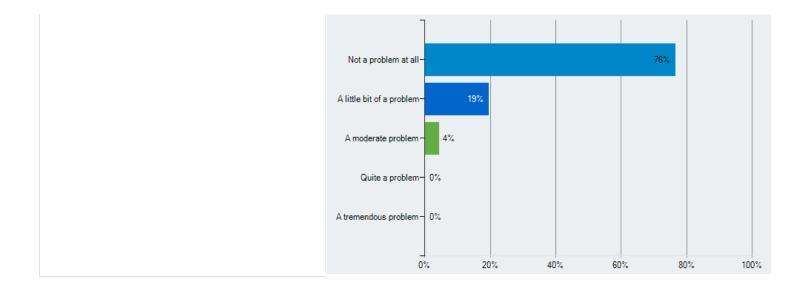


Image: Image:

 Total Responses	72	
A tremendous problem	0	0%
Quite a problem	0	0%
A moderate problem	3	4%
 A little bit of a problem	14	19%



The total percentage may exceed 100% due to rounding errors.